Children's Delight Finished quilt size: 43" x 54" Finished block size: 9" Finished sashing width: 2" Finished border width: 4"

Fabrics needed:

Padrics needed:

2 yards for block centers and borders.

1/2 yard for block rectangles.

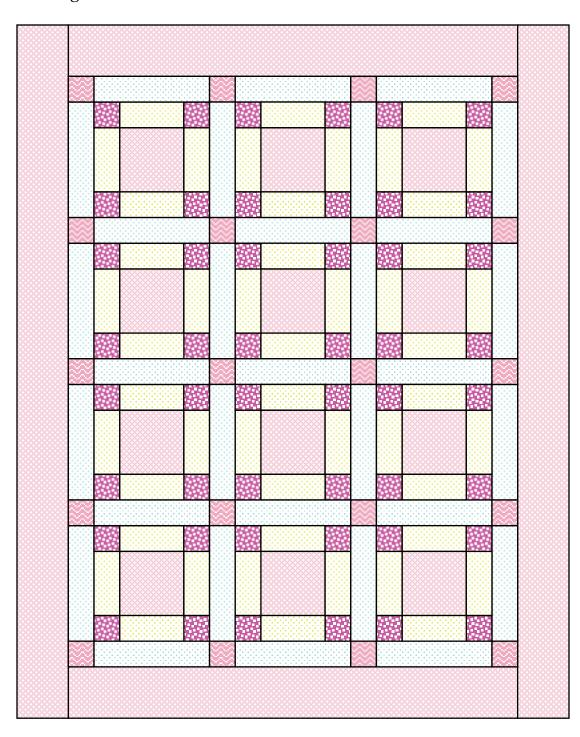
1/4 yard for block squares.

1 yard for sashing.

1/4 yard for posts.

2 yards (with some piecing) for backing.

1/2 yard for binding.



Children's Delight Instructions

Cutting:

Block centers and borders:

Cut 2 yards down the fold.

From one piece, cut 4 (4-1/2" x 2 yards) borders. From second piece, fussy cut 12 (5-1/2") squares.

Block rectangles:

Cut 48 (2-1/2" x 5-1/2") rectangles.

Block small squares:

Cut 48 (2-1/2") squares.

Sashing:

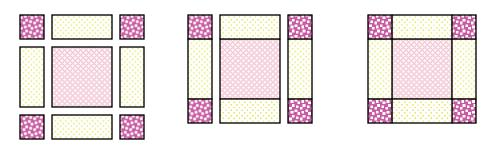
Cut 31 (2-1/2" x 9-1/2") rectangles.

Posts:

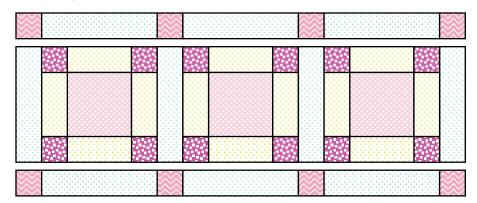
Cut 20 (2-1/2") squares.

Assembly:

1. Referring to piecing diagram below, arrange block centers, rectangles and small squares. Piece 12 blocks, pressing seams to rectangles. Block should measure 9-1/2".



2. Referring to quilt diagram, arrange blocks, sashing rectangles and posts. Sew into rows. Press seams toward sashing. Sew rows together.



3. Add borders.